

(An ISO 3297: 2007 Certified Organization)

Vol. 5, Issue 3, March 2016

Energy Efficient Green Radio Technology in Wireless Network

S. Senbagakuzhalvaimozhi¹, E. Yamini², R.Ranjitha³, R.Sushmitha⁴, J.Vadivazhagi⁵

Assistant Professor, Department of Electronics and Communication Engineering, JNN Institute of Engineering,

Chennai, India¹

U.G Students, Department of Electronics and Communication Engineering, JNN Institute of Engineering, Chennai,

India^{2, 3, 4,5}

ABSTRACT: Green radio technology prefers environment friendly approach towards the mobile communication. This project developed for modification in mobile infrastructure for energy conservation and CO2 reduction(carbon credit). The mobile towers are increasing in an extraordinary manner. The source for towers are based on the power requirement. Power requirement in developing countries are always greater than the generated. A critical mobile network consume ~40-50MW and a diesel generator consume ~1MG of diesel per day. Our objective is to reduce the energy consumption in base stations.

I. INTRODUCTION

As part of the international efforts for energy conservation and CO2 reduction, migration to an energy-efficient mobile infrastructure is of high importance to the mobile communications industry. For network operators, energy efficiency is much more than a corporate social responsibility topic — it will be one of the key factors for successful operation of large-scale mobile communication services.

Due to the tremendous upswing of mobile Internet access demand, the cellular wireless system is currently transitioning to LTE. This next-generation mobile infrastructure provides broadband access and enables new classes of applications for mobile users.

With the emerging traffic demand, mobile operators are under pressure to enhance their infrastructure in a competitive time frame. However, the investment to enhance the infrastructure does not always pay off because the average revenue per connection continues to decrease, as shown in Figure 1. To overcome such a price-pressure trend, energy saving is one of the key subjects for mobile operators' total cost of ownership reduction. Because the base station accounts for most of the energy consumption by mobile operators, improving the energy efficiency of base station key components, such as power amplifiers and air conditioners, is of great importance.

Another driver for an energy-efficient mobile infrastructure is corporate social responsibility for international efforts against climate change. By deploying energy-efficient base stations, operators can reduce the CO2 emission from their

network. Vendors can contribute to the efforts against climate change by providing technologies that lower network equipment's power consumption. In the lifecycle of a base station, power consumption is more dominant in the deployment and operational phase than in the production phase. Therefore, ease of deployment and low-power operation are critical for an energy-efficient mobile infrastructure.

Independent of the actual energy source that is used for powering the accessnetwork achieving the highest possible energy efficiency is very important. This applies to conventional, grid-powered network elements in larger cities as well as (and often even more so) to, for example, solar-powered base stations in developing countries withoutreliable grid-based energy. Effective energy management is thus a key requirement for successful and profitableoperation of mobile communication networks.

II. EXISTING SYSTEM

In the existing system all mobile towers are kept on in a particular locality irrespective of the number of users. As a



(An ISO 3297: 2007 Certified Organization)

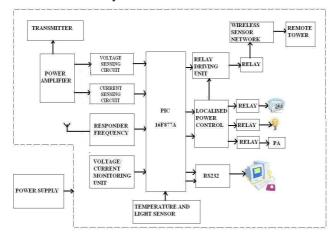
Vol. 5, Issue 3, March 2016

result high power consumption occurs. A typical mobile phone network may consume approx 40-50MW, even excluding the power consumed by user's handsets. When direct electricity connections are not readily available, these service providers use diesel to power their network. As a result, a polluted environment is established and awhole of about 1% of the total power generation is being consumed by the mobile networks itself. In addition to this the lighting and cooling units are always in on state thereby considerably increasing the power consumption rate day by dIn INDIA more than 5 lacks towers are present. Till 2014, 11acks towers will be increased.

Also Tamilnadu Govt., going to Stop the launching new Mobile Towers in Tamilnadu Towers will be always ON. The power consumption increased so that carbon emission also increased One tower delivers 85kg of carbon/ day During night time for the10% of users 100% towers are kept on. This leads to inefficient mobile towers.

III. PROPOSED SYSTEM

In the proposed system power consumption rate is lowered by keeping only one mobile tower in working state to take up all communications while the remaining towers stay in idle mode. When the no of users of the current tower reaches a predetermined value say 80% the responder frequency is sent to the nearby efficient tower to take up the remaining load by means of wireless sensors networks. Thus by keeping all the towers in idle state and by keeping only one in working state the power consumption rate is considerably decreased. Moreover with the help of ambient analyzer maximum power saving is achieved by means of localized power controller where the lighting and cooling units are turned on as per the requirement. Fuel level monitoring unit is made available devoid of manpower. Thereby 1 KW power saved=2 KW power generated.Energy saving is one of the key subjects for mobile operators because the base station accounts for most of the energy consumption by mobile operators.Our government isloosing Rupees19.65/- per liter sale of diesel. The same cost is applicable for mobile tower Directly and indirectly mobile operators are creating huge lose to the society by wasting power. Power consumption is reduced by adapting the provided network capacity to the actual demand at a given time. We have to set towers based on the peak and off peak hours. When off-peak hours the most of the towers in sleeping mode. So that energy consumptions is takes places. Operating energy is reduced so that the carbon emission also reduced considerably



IV. HARDWARE IMPLEMENTATION

POWER SUPPLY UNIT

As we all know any invention of latest technology cannot be activated without the source of power. So it this fast moving world we deliberately need a proper power source which will be apt for a particular requirement. All the electronic components starting from diode to Intel IC's only work with a DC supply ranging from $\pm 5v$ to $\pm 12v$. We are utilizing for the same, the cheapest and commonly available energy source of 230v-50Hz and stepping down, rectifying, filtering and regulating the voltage. This will be dealt briefly in the forth-coming sections.



(An ISO 3297: 2007 Certified Organization)

Vol. 5, Issue 3, March 2016

STEP DOWN TRANSFORMER

When AC is applied to the primary winding of the power transformer it can either be stepped down or up depending on the value of DC needed. In our circuit the transformer of 230v/15-0-15v is used to perform the step down operation where a 230V AC appears as 15V AC across the secondary winding. One alteration of input causes the top of the transformer to be positive and the bottom negative. The next alteration will temporarily cause the reverse. The current rating of the transformer used in our project is 2A. Apart from stepping down AC voltages, it gives isolation between the power source and power supply circuitries.

RECTIFIER UNIT

In the power supply unit, rectification is normally achieved using a solid state diode. Diode has the property that will let the electron flow easily in one direction at proper biasing condition. As AC is applied to the diode, electrons only flow when the anode and cathode is negative. Reversing the polarity of voltage will not permit electron flow.

A commonly used circuit for supplying large amounts of DC power is the bridge rectifier. A bridge rectifier of four diodes (4*IN4007) are used to achieve full wave rectification. Two diodes will conduct during the negative cycle and the other two will conduct during the positive half cycle. The DC voltage appearing across the output terminals of the bridge rectifier will be somewhat less than 90% of the applied rms value. Normally one alteration of the input voltage will reverse the polarities. Opposite ends of the transformer will therefore always be 180 deg out of phase with each other.

For a positive cycle, two diodes are connected to the positive voltage at the top winding and only one diode conducts. At the same time one of the other two diodes conducts for the negative voltage that is applied from the bottom winding due to the forward bias for that diode. In this circuit due to positive half cycleD1 & D2 will conduct to give 10.8v pulsating DC. The DC output has a ripple frequency of 100Hz. Since each altercation produces a resulting output pulse, frequency = 2*50 Hz. The output obtained is not a pure DC and therefore filtration has to be done.

FILTERING UNIT

Filter circuits which are usually capacitors acting as a surge arrester always follow the rectifier unit. This capacitor is also called as a decoupling capacitor or a bypassing capacitor, is used not only to 'short' the ripple with frequency of 120Hz to ground but also to leave the frequency of the DC to appear at the output. A load resistor R1 is connected so that a reference to the ground is maintained. C1R1 is for bypassing ripples. C2R2 is used as a low pass filter, i.e. it passes only low frequency signals and bypasses high frequency signals. The load resistor should be 1% to 2.5% of the load.

VOLTAGE REGULATORS

The voltage regulators play an important role in any power supply unit. The primary purpose of a regulator is to aid the rectifier and filter circuit in providing a constant DC voltage to the device. Power supplies without regulators have an inherent problem of changing DC voltage values due to variations in the load or due to fluctuations in the AC liner voltage. With a regulator connected to the DC output, the voltage can be maintained within a close tolerant region of the desired output. IC7812 and 7912 is used in this project for providing +12v and -12v DC supply.

V. SIMULATION RESULTS

It is one of the first languages to support event driven programming a style of program especially suited to graphical user interface. The aim in modern computer application is o have the user in charge.

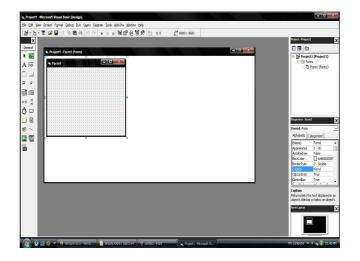
A data base creation tool. Visual data access with the data control so that it is possible to create data browsing application without writing code. A new OLE (object linking and embedding) control that allows in place editing. A collection of common dialog boxes that streamline common user interface tasks. The ability to create pop-up menus anywhere in the application.

. It is one of the first languages to support event driven programming a style of program especially suited to graphical user interface. The aim in modern computer application is to have the user in charge.



(An ISO 3297: 2007 Certified Organization)

Vol. 5, Issue 3, March 2016




jew Broject Figmat Debug B.	Qyary Djagram Icols Add-Ins Y	lingow Fleb			
T 📽 🖬 🕹 🗞 🖨	※※ ※※ ※	1 🛠 🛠 lin 2, Col 1			
Command1		• Click			Project - Project1
Private Sub Comman	1_Click()			-	
End Sub					Project1 (Project)
Private Sub Form_L	ad()				
End Sub					
					Properties - Command1
					Command1 ConnerdBu
					Alphabetic Categorized
					HelpContextID 0 Index
					Left 10920 MeskColor NHD
					MouseIcon (None) MousePointer D - Defa
					OLEDropMode 0 - Non
					Picture (None) BishitTol eft Fake
					Picture
					Returns/sets a graphic to I in a CommandButton, Opbi
					Form Layout
					Fornt
					Pami
lereseft Visual Basic (design)			forsoft VI 📲 untited - Fant		
iew Braject Figmat Debug Bu	Query Djagram Icols &dd-Irs Y	gaban labo	ferrooft II 👔 untitied - Faire		
iew Braject Figmust Debug Bu	Query Djagram Icols Addins W	gnáon gleb 1 智 発 lín s, Ceil L	erroseft II 🔰 urtited - Pare		
iew Braject Figmat Debug Bu	Query Djagram Icols &dd-Irs Y	gaban labo	deroode ti 🦞 urrizeo - Pare		Project. Project.
en Broject Figmat Debug Bu 10 😅 🖬 🖇 📾 🛤 General)	Query Disgram Jook Addins in Control (1997)	gnáon gleb 1 智 発 lín s, Ceil L	krovit V., 🔰 uritici-Fart		Project Project
en Buyet Fynst Detug Bu B B B A R A A General Dim vi, sival As De Dim vian strait As Des	Query Diggram Icok Addits y Sut Sut Addie, i As Integer tan. sdate As String	(non jeb 百名 in , Cel (Pectazions)	kenooft W _a U uritico-Part		Project - Project I
en Botet Fynns Detug Bu Boten Bote Son	Quey Diggen Iook Addins in 	(ndow (pdp) 19 ★ (m 1, Cd 1) 10 (Deckandberns) yVal dertillisecconde As Long)			- 😹 🗈
en Botet Fyrnst Detag Bu Din vi, sival As Do Din vi, sival As Bool Private Declare Sut Din Vil As Integer	Quey Diggen Iook Addins in 	godan (3년 영영 (In), Cell · · · · · · · · · · · · · · · · · · ·			Project - Project I
en Botet Fyrnst Detag Bu Din vi, sival As Do Din vi, sival As Bool Private Declare Sut Din Vil As Integer	Query Dippen Jook Addins in Sant Sant Addie, i As Integer ran, sdate As String Sleep Lib "Mernel32" (B Val2 As Integer, Val3	godan (3년 영영 (In), Cell · · · · · · · · · · · · · · · · · · ·			Project - Project I
ew Bojet Fgmat (etus Bu	Query Dippen Jook Addins in Sant Sant Addie, i As Integer ran, sdate As String Sleep Lib "Mernel32" (B Val2 As Integer, Val3	godan (3년 영영 (In), Cell · · · · · · · · · · · · · · · · · · ·			Project - Project I
ew Bojet Fgmat (etus Bu	Query Deposes Jook Addine y Sent Able, i As Integer san, adate As String Sleep Lib "Actnol32" Val As Integer, Val3 Sut As Integer, OUTI As	godan (3년 영영 (In), Cell · · · · · · · · · · · · · · · · · · ·			Project - Project I
en Bokt Fynst Orbup Bu General Din vi, sival As Do Din ingrapt As Bool Private Declars Su Din buf As String. Option Explicit	Query Deposes Jook Addine y Sent Able, i As Integer san, adate As String Sleep Lib "Actnol32" Val As Integer, Val3 Sut As Integer, OUTI As	godan (3년 영영 (In), Cell · · · · · · · · · · · · · · · · · · ·			Project - Project I
en Boat Fund Cata Ba Control Control	Quer Dogum Jock Addre 9 vor row 1 and 1 a	godan (3년 영영 (In), Cell · · · · · · · · · · · · · · · · · · ·			Project Project Project (Project Project (Project (Project Project (Project (Proj
es Bust frank (bug)	Query Tomona Jook Jobbs 19 vor 10 (1) (1) (1) (1) (1) (1) (1) (1) (1) (1)	godan (3년 영영 (In), Cell · · · · · · · · · · · · · · · · · · ·			Nejecti Prejecti Image: Second Se
es Bust frank (bug B	Query papers joné Adole je cr (m) = 1 March 20 Sant	godan (3년 영영 (In), Cell · · · · · · · · · · · · · · · · · · ·			Paget Press ■ ■ ■ ■ ■ ■ ■ ■
es best format idea in a best format idea in a best in increases in bin vi, sivel ha Di bin vi, sivel ha Di bin vil, sivel ha Di bin vil, a Integer Din bi ha fa Stepicite Private Sub Form_it Stepico S	Query Depara José Adole à Serie (*) = 1 (Ma del 2) Serie Malte, i la lateret Malte, i la lateret Malte da Victure Lie plus "Areanetalis" (Na del Lie plus "Areanetalis" (Na del Lie plus "Areanetalis" (Na del Lie plus "Areanetalis" (Na del Malte da Victure) Malte da Victure (Na de	godan (3년 영영 (In), Cell · · · · · · · · · · · · · · · · · · ·			Austi Austi Solo Shared Shared (Austin Constitution) And Share Shared Pageton Shared Page
es bast frank (bask p)	Query Depara José Adole à Serie (*) = 1 (Ma del 2) Serie Malte, i la lateret Malte, i la lateret Malte da Victure Lie plus "Areanetalis" (Na del Lie plus "Areanetalis" (Na del Lie plus "Areanetalis" (Na del Lie plus "Areanetalis" (Na del Malte da Victure) Malte da Victure (Na de	godan (3년 영영 (In), Cell · · · · · · · · · · · · · · · · · · ·			Austi Avetal
es best format idea in a best format idea in a best in increases in bin vi, sivel ha Di bin vi, sivel ha Di bin vil, sivel ha Di bin vil, a Integer Din bi ha fa Stepicite Private Sub Form_it Stepico S	Query Depara José Adole à Serie (*) = 1 (Ma del 2) Serie Malte, i la lateret Malte, i la lateret Malte da Victure Lie plus "Areanetalis" (Na del Lie plus "Areanetalis" (Na del Lie plus "Areanetalis" (Na del Lie plus "Areanetalis" (Na del Malte da Victure) Malte da Victure (Na de	godan (3년 영영 (In), Cell · · · · · · · · · · · · · · · · · · ·			Arease Project (Project Second System) Second System
en just funk (bog b i i i i i i i i i i i i i i i i i i i	Query papers]one Adde is year M = 1 M = 0 year Add f = 2	godan (3년 영영 (In), Cell · · · · · · · · · · · · · · · · · · ·			Paget Paget The Constant Page State Pagetes Amal Pagetes Amal Pagete
en just just just just just just just just	Our young los dots is your young los dots is your your your your your your your your	godan (3년 영영 (In), Cell · · · · · · · · · · · · · · · · · · ·			Protein Project Protein Project (Project Project Project Project (Project Project Project (Project Project Project Project (Project Proje
por function of the second secon	Our young los Adds is (a) a litt of sup (b) a litt of sup (b) a litt of sup (c) a litt of (c) a littt of (c) a littto (c) a littto (c) a littto (c) a littto (c) a littto	godan (3년 영영 (In), Cell · · · · · · · · · · · · · · · · · · ·			Protect Property Comparison of the second and an environment of t
purc france, back part of the purchase of	Query papers jone Adde is grant (a) = 1 (bit df) (bit grant) miles, i Lis Interpret man, state Lis Stringer Miles, i Lis Interpret Miles (Lis Strength, Vill) Miles (Lis Strength, Vill) Miles Mil	godan (3년 영영 (In), Cell · · · · · · · · · · · · · · · · · · ·			Peper Peper Peper Peper Peper Peper Peper Peper Peper Per Per Per Per Per Per Per Per Per P
me pur pur pur den pur de pur la pur den pur de puis de pui	Our young los Adds is yer a lit of e yer his, i Ar Integer na, site A bottom vill Ar Integer vill Ar Integer vill Ar Integer, or ti Ar vill Ar Integer, or vill Ar Inte	godan (3년 영영 (In), Cell · · · · · · · · · · · · · · · · · · ·			Recet Argent Comparison of the second and an argent comparison of the second and argent comparison of the second and argent comparison of the second and argent comparison of the second argen
purchase plane (base) part (base) par	Our young los Adds is yer a lit of e yer his, i Ar Integer na, site A bottom vill Ar Integer vill Ar Integer vill Ar Integer, or ti Ar vill Ar Integer, or vill Ar Inte	godan (3년 영영 (In), Cell · · · · · · · · · · · · · · · · · · ·			Receit Frequent Composition




(An ISO 3297: 2007 Certified Organization)

Vol. 5, Issue 3, March 2016

FRONT END SYSTEM







VI. CONCLUTION

The objective of the project is to design, simulate and assemble a microcontroller based energy saving unit so as to reduce the power consumption in the existing mobile base stations. Since cooling unit are found to be most energy craving part in the BTS, its power consumption has to be reduced, this is done in our project by sensing the climatic condition and by using a relay to control the cooling unit. To amplify signals, power amplifiers are used, here we sense the power amplifier voltage and current and through this, number of users utilizing a particular tower is destined. When there is no requirement of too many towers acting at the same instant, while a single tower itself can handle the load, the remainingtowers are put into a power saving mode. This is visually brought in front end using VB software.



(An ISO 3297: 2007 Certified Organization)

Vol. 5, Issue 3, March 2016

REFERENCES

- 1. NasirFaruk and Mujahid Y. Muhammad (2012) 'Energy Conservation through Site Optimization for Mobile Cellular Systems (Base Transceivers Station Optimization)' Epistemic in Science, Engineering and Technology, Vol.2, No.1
- 2. C. Lubritto and A. Petragliaa (2011) 'Energy and environmental aspects of mobile communication systems'Energy, Volume 36, Issue 2, pp 1109-1114.
- 3. Pete Boyer, MilicaStojanovic, and John Proakis, October (2001) 'A Simple Generalization of the CDMA Reverse Link Pole Capacity Formula' IEEE Transactions on Communications VOL. 49, NO. 10 pp1719
- 4. NiranjanBalasubramanian, ArunaBalasubramanian and ArunVenkataramani 'Energy Consumption in Mobile Phones: A MeasurementStudy and Implications for Network Applications 'Copyright 2009 ACM
- 5. 978-1-60558-770-7/09/11 IMC'09, November 4-
- 6. Green Radio Towards Sustainable Wireless Networks8th July 2010
- 7. Study on Energy Efficient Radio Access Networt(EERAN) Technologies, 2009 Project Report of Technical University of Dresden, Vodafone Chair Mobile Communication Systems.
- 8. T. Edler, "Green Base Stations How to Minimize CO2 Emission in Operator Networks," Ericsson seminar, Bath Base Station Conf., 2008.